

Antenna YF0006AA Datasheet

Antenna Services

Version: 1.2

Date: 2020-12-11

Status: Released



Our aim is to provide customers with timely and comprehensive service. For any assistance, please contact our company headquarters:

Quectel Wireless Solutions Co., Ltd.

Building 5, Shanghai Business Park Phase III (Area B), No.1016 Tianlin Road, Minhang District, Shanghai 200233, China

Tel: +86 21 5108 6236 Email: info@quectel.com

Or our local office. For more information, please visit:

http://www.quectel.com/support/sales.htm.

For technical support, or to report documentation errors, please visit:

http://www.quectel.com/support/technical.htm

Or email to support@quectel.com.

General Notes

Quectel offers the information as a service to its customers. The information provided is based upon customers' requirements. Quectel makes every effort to ensure the quality of the information it makes available. Quectel does not make any warranty as to the information contained herein, and does not accept any liability for any injury, loss or damage of any kind incurred by use of or reliance upon the information. All information supplied herein is subject to change without prior notice.

Disclaimer

While Quectel has made efforts to ensure that the functions and features under development are free from errors, it is possible that these functions and features could contain errors, inaccuracies and omissions. Unless otherwise provided by valid agreement, Quectel makes no warranties of any kind, implied or express, with respect to the use of features and functions under development. To the maximum extent permitted by law, Quectel excludes all liability for any loss or damage suffered in connection with the use of the functions and features under development, regardless of whether such loss or damage may have been foreseeable.

Duty of Confidentiality

The Receiving Party shall keep confidential all documentation and information provided by Quectel, except when the specific permission has been granted by Quectel. The Receiving Party shall not access or use Quectel's documentation and information for any purpose except as expressly provided herein. Furthermore, the Receiving Party shall not disclose any of the Quectel's documentation and information to any third party without the prior written consent by Quectel. For any noncompliance to the above requirements, unauthorized use, or other illegal or malicious use of the documentation and information, Quectel will reserve the right to take legal action.

Antenna Datasheet 1 / 14



Copyright

The information contained here is proprietary technical information of Quectel. Transmitting, reproducing, disseminating and editing this document as well as using the content without permission are forbidden. Offenders will be held liable for payment of damages. All rights are reserved in the event of a patent grant or registration of a utility model or design.

Copyright © Quectel Wireless Solutions Co., Ltd. 2020. All rights reserved.

Antenna Datasheet 2 / 14



About the Document

Revision History

Version	Date	Author	Note					
1.0	2020-06-08	Kenny YIN	Initial					
1.1	2020-11-19	Kenny YIN	Updated the antenna picture with the new silkscreen in Chapter 1.					
1.2	2020-12-11	Kenny YIN	Updated the antenna picture in Chapter 2.					

Antenna Datasheet 3 / 14



Contents

Abo	out the Document	3
	ntents	
1	Product Description	5
2	Product Features	5
3	Product Specifications	6
4	Overall Performance	7
5	Product Size	14



1 Product Description

The antenna is designed for superior performance, and can be widely used for wireless applications.

We provide comprehensive antenna design support such as simulation, testing and manufacturing for custom antenna solutions to meet your specific application needs.

2 Product Features

- LTE Full-Band FPC Antenna
- High efficiency
- Excellent performance



Antenna Datasheet 5 / 14



3 Product Specifications

Passive Electrical Specifications							
Frequency Range	690–960 MHz, 1710–2170 MHz, 2300–2690 MHz						
Input Impendence	50 Ω						
VSWR	≤ 3.0						
Gain	≤ 6 dBi						
Polarization Type	Linear						
Mechanical Specifications							
Antenna Size	50 mm × 25 mm × 0.13 mm						
Casing	FPC						
Connector Type	U.FL						
Working Temperature	-20 °C to +80 °C						
Radome Color	Black						

Antenna Datasheet 6 / 14



4 Overall Performance

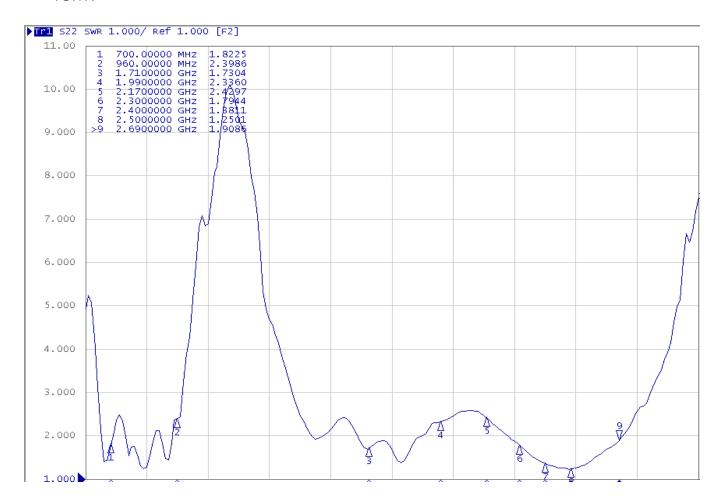
- Test Environment
 - KEYSIGHT VNA Network Analyzer E5063A 100 kHz 6.5 GHz.
 - RayZone® 2800 Chamber 5G (FR1) SISO/MIMO, 400 MHz 6.0 GHz.



Antenna Datasheet 7 / 14



VSWR

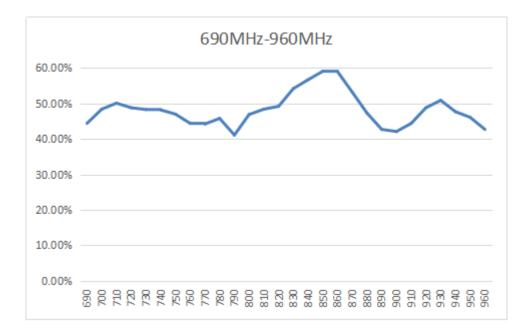


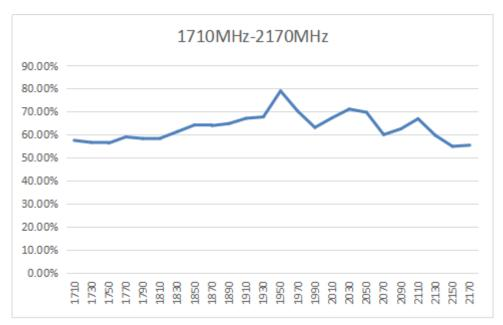
Frequency(MHz)	700	960	1710	1990	2170	2300	2400	2500	2690
VSWR	1.82	2.40	1.73	2.34	2.43	1.79	1.88	1.25	1.91

Antenna Datasheet 8 / 14



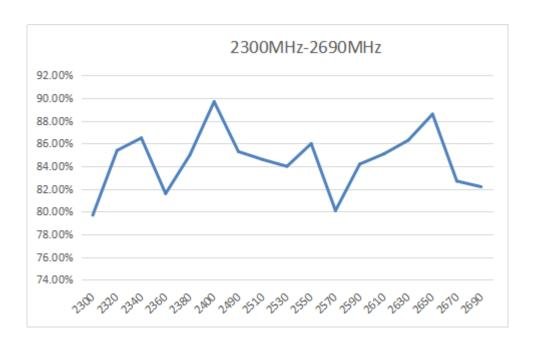
Efficiency





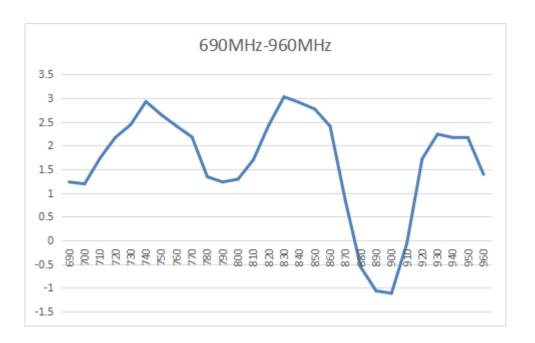
Antenna Datasheet 9 / 14





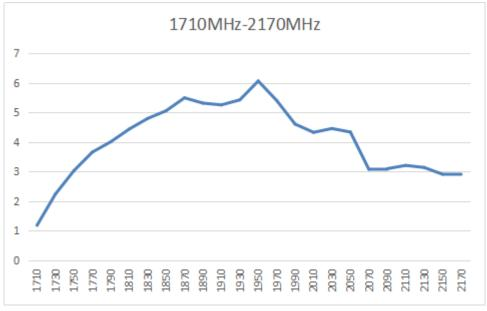
Frequency(MHz)	690	820	960	1710	1990	2170	2300	2590	2690
Efficiency(%)	44.4	49.2	42.7	57.5	63.1	55.4	79.7	84.2	82.2

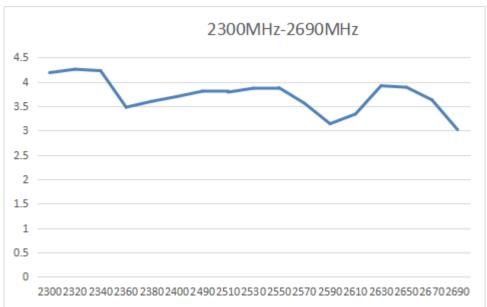
Gain



Antenna Datasheet 10 / 14





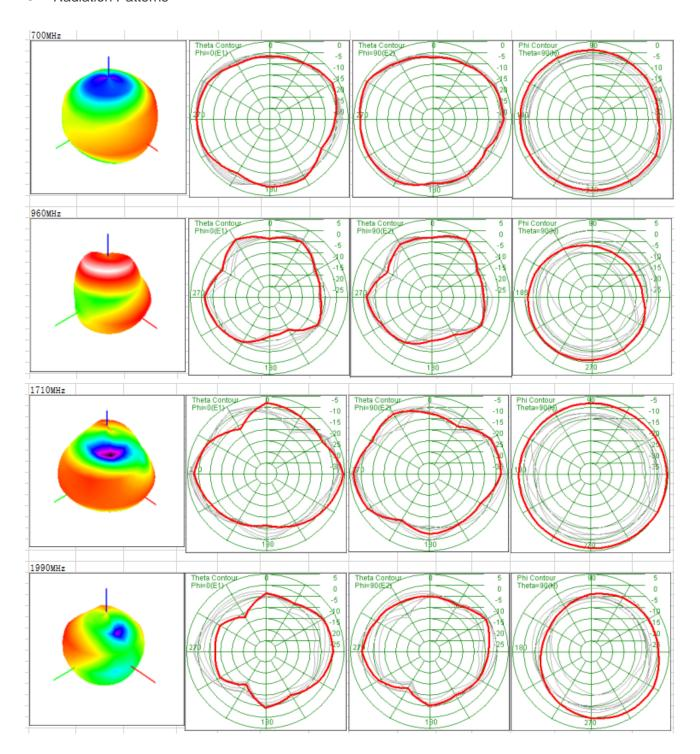


Frequency(MHz)	690	820	960	1710	1990	2170	2300	2590	2690
Gain(dBi)	1.23	2.43	1.89	2.18	4.61	2.93	4.19	3.14	3.02

Antenna Datasheet 11 / 14

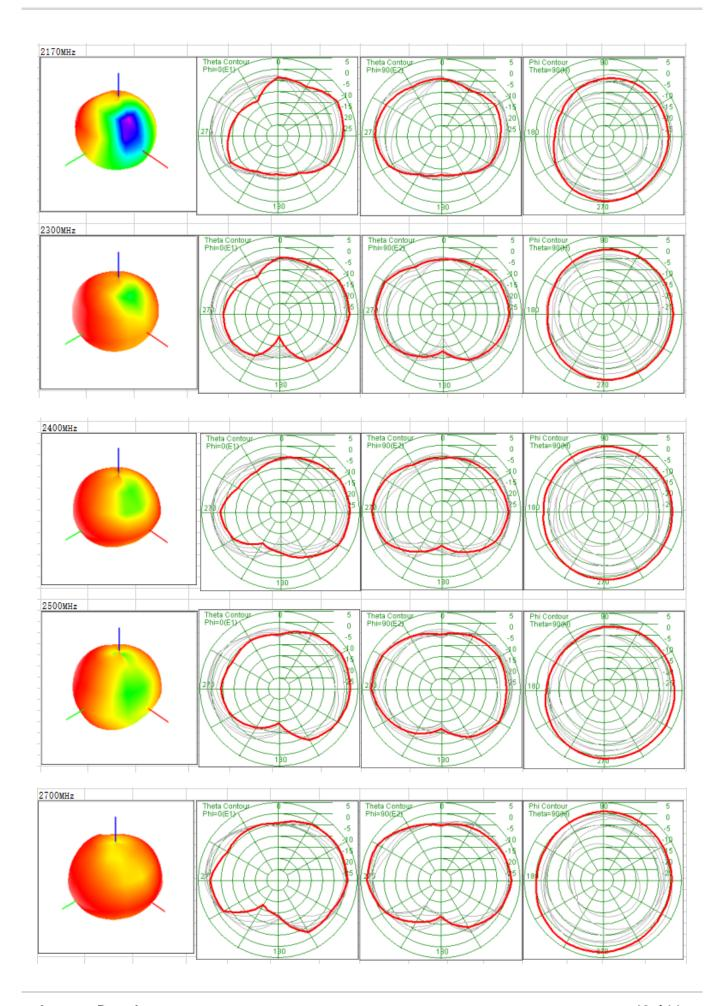


Radiation Patterns



Antenna Datasheet 12 / 14

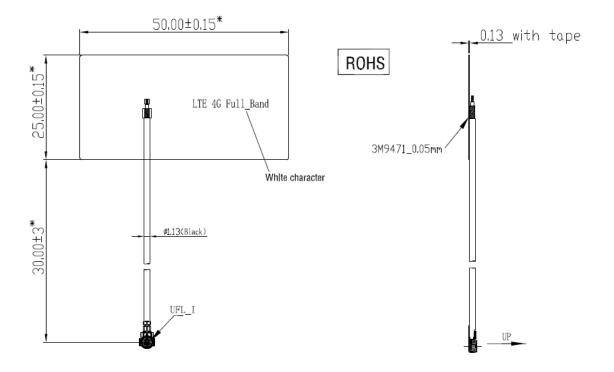




Antenna Datasheet 13 / 14



5 Product Size



Antenna Datasheet 14 / 14

Mouser Electronics

Authorized Distributor

Click to View Pricing, Inventory, Delivery & Lifecycle Information:

Quectel: YF0006AA