

Product Family: SIMPLES

Contents

1	PLL2248WI	Wide Beam	Pag. 2	
2	PLL2248EW	Extra Wide Beam	Pag. 3	
3	PLL2248UW	Ultra Wide Beam	Pag. 4	
4	PLL2248EL	Elliptical Beam 35°x75° FWHM	Pag. 5	
5	PLL2248AS	Asymmetrical Beam (Iesna II Medium Cut Off)	Pag. 6	
6	PLL2248AS180	180°-rotated - Asymmetrical Beam (Iesna II Medium Cut Off)	Pag. 7	
7	KGAS2248	Silicone Gasket	Pag. 8	
8	Assembly Specifications		Pag. 9	
9	Determination of mechanical impact resistance degree Pag.			
10	IP x5 Test		Pag. 11	
11	Thermal shock resistance level		Pag. 12	
12	2 PLL2248AS Examples - Dialux Iesna II Medium Cut Off			
13	Application Examples		Pag. 14	
14	Packaging		Pag. 15	
15	Materials / Use and Maintenance /	Disclaimer	Pag. 16	

PLL2248xx is the new Khatod's family of Multi-Lens Modules for outdoor applications, especially for lighting applications in high bay and streets.

PLL2248xx Lenses come in many models. Rectangular shaped – 135mm x 100mm – and consist of an array made of 24 lenses. They perform a variety of Circular Beam Angle Types, from 30° to 90°, one Elliptical Beam and an oustanding Asymmetrical Beam (IESNA Type II Medium Cutoff).

Made of PC, the lenses work perfectly within -40° to $+120^{\circ}$ C temperature range.


PLL2248xx Lenses are optimized for the most popular 5050 package LEDs without dome. High lighting efficiency and excellent luminous flux. Provided with a silicone gasket ensuring IP protection.

Can be used individually or configured in multiple parts so to create the perfect lighting fixture for your application, as linear lighting rows or in configurations of different shape and width.

The Lenses are easily assembled by screw fixing.




PLL2248WI - Wide Beam






PLL2248EW - Extra Wide Beam





PLL2248UW - Ultra Wide Beam




www.khatod.com

technical@khatod.com

Page 4 - November 2020



PLL2248EL - Elliptical Beam




www.khatod.com

technical@khatod.com

Page 5 - November 2020



PLL2248AS - Asymmetric Beam - Type II Medium Cut Off



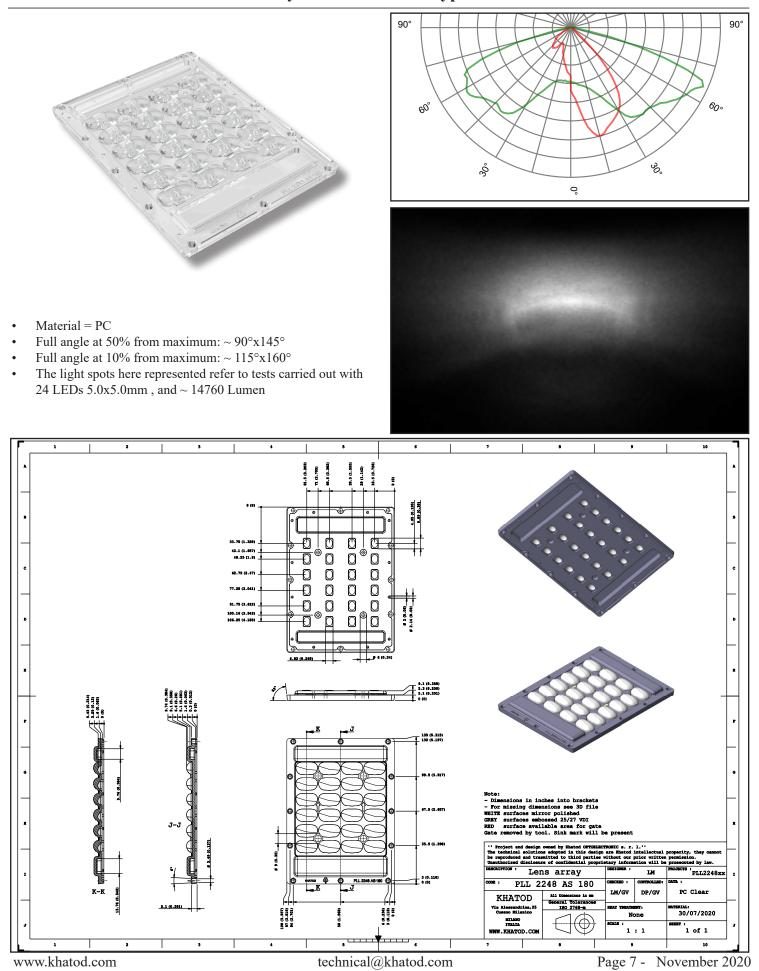
www.khatod.com

technical@khatod.com

Page 6 - November 2020

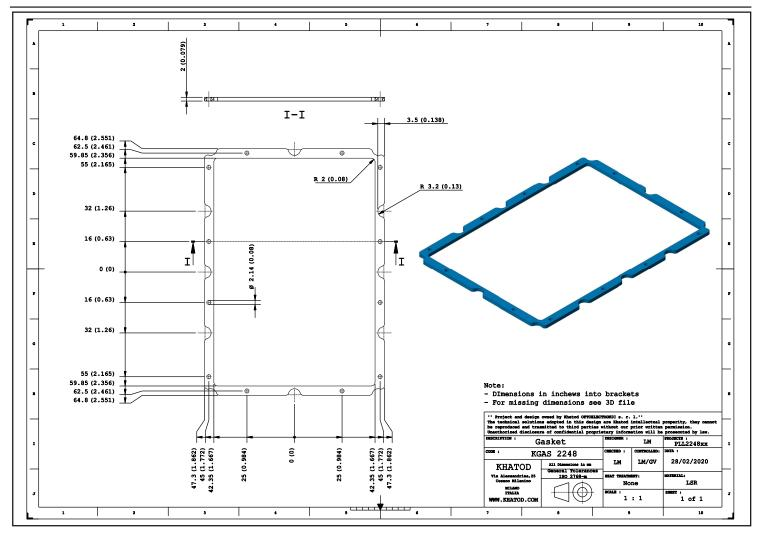


PLL2248AS180 - 180° rotated - Asymmetric Beam - Type II Medium Cut Off





KGAS2248 - Gasket for PLL2248xx, made of silicone

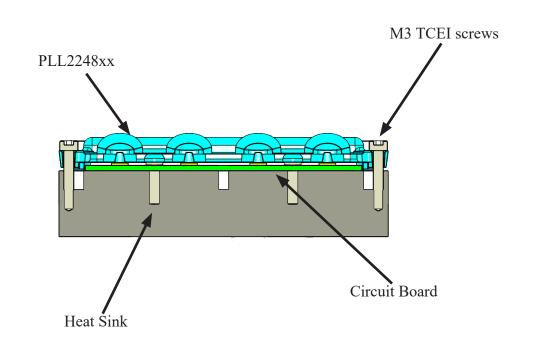


KGAS2248 - Physical Characteristics

Hardness sh A : 65 +/-5	Color : Transparent		Abbrev. : SIL 65H TRASP	
Basic Element : VMQ		Vulcanization: 10min @ 150°C		Annealing : 4 hours@200°C
Original Parameters Unit		nit of Measurement		d Values Test Method
Hardness	Shore A	Shore A		ASTM D 2240
Hardness IRHI				
100% Modulus	MPa	MPa		ASTM D 412
100% Modulus N/m		N/mm ²		
Tensile Strength	MPa	MPa		ASTM D 412
Elongation	%		620	ASTM D 412
Tear resistance	N/mm		30	ASTM D 624/B
Specific Gravity	g/cm ³		1.16	ASTM D 297
Brittleness Point	°C			
TR-TEST TR10 °C				ASTM D 1329
TR TEST TR-30 °C				
Compression Set 25%				
Temperature: 175°C @ 22h	%		27	ASTM D 395/B

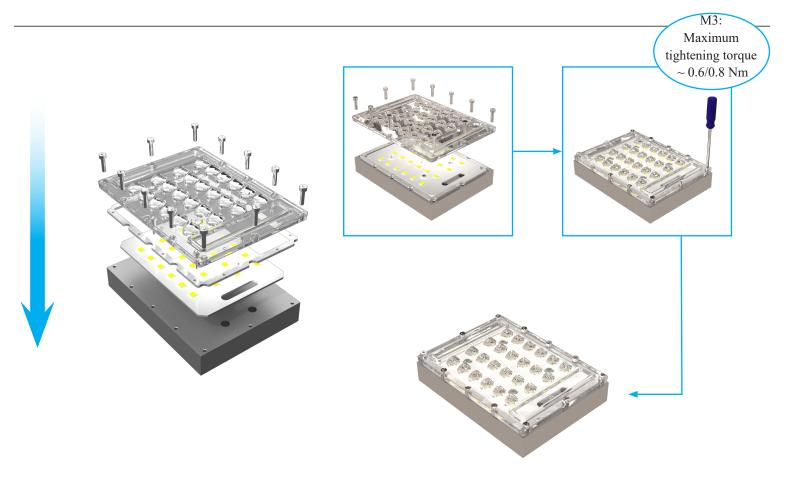


Assembly Specifications



Use M3 TCEI screws

• M3: Maximum tightening torque $\sim 0.6/0.8 \ \text{Nm}$





IK Test - Determination of Mechanical Impact Resistance Degree

Note

The present document is an internal document showing the tests carried out by Khatod in its laboratory. The tests, photos and videos presented in this document are made available for demonstration purposes only. Khatod, with its laboratory, is not a certification body.

If customers need IK accredited certifications, they have to apply to the appointed Certification Bodies, under their sole care and responsibility.

Initial Visual Inspection

• Before starting with testing, a visual inspection was performed in order to check the integrity of the part under test. The part resulted physically intact.

Tests Execution


Tests were carried out on the part under test according to IK10 (20 Joule) Test parameters are as follows:

- Impact energy: 20 Joule
- Impacting element: 5.000 grams
- Distance between impacting element and the part under test: 40 cm
- Number of impacts: 5

1st TEST



1st impact test



3rd impact test

$3^{rd}TEST$



www.khatod.com

Final Visual Inspection: After testing, a final visual inspection was performed. The result was positive. (view photo)

2nd impact test



IP X5 Test

Note

The present document is an internal document showing the tests carried out by Khatod in its laboratory. The tests, photos and videos presented in this document are made available for demonstration purposes only. Khatod, with its laboratory, is not a certification body.

If customers need IP accredited certifications, they have to apply to the appointed Certification Bodies, under their sole care and responsibility.

Data and Analysis

The sample has been subjected to the water-penetration resistance test as follows:

• Assembly of the components to test :

A moisture indicator paper sheet has been interposed between the lens and the clamping base

- Positioning of the assembled sample under the watering device with nozzle Ø 6.3 millimeters
- Water flow: 12.5 $1/\min \pm 5\%$
- Water pressure: 30 kPa @ distance of 3m
- Duration of water spraying test on the wrap surface per m² : 1 min
- Minimum duration of the test: 3 min
- Distance between the nozzle and the wrap surface: 2.5 Meters



PLL2248xx Assembled




Test Under Water Jet



Test Under Water Jet

Conclusion



www.khatod.com

As shown in the photo, the test paper sheet is completely dry after disassembling the system.

Based on the water penetration resistance test, polyurethane gasket proved to be fit for purpose.

The product has passed the Khatod test.

The test paper sheet is dry

technical@khatod.com



Thermal shock resistance level



Initial Visual Inspection

Before starting with testing, a visual inspection was performed in order to check the integrity of the part under test.


The part resulted physically intact.

The reference temperature of the component under test is 120° C.

Photo: the part in the climatic chamber.



Temperature set in the climatic chamber



Temperature detected on the part by IR thermal camera



Final Visual Inspection

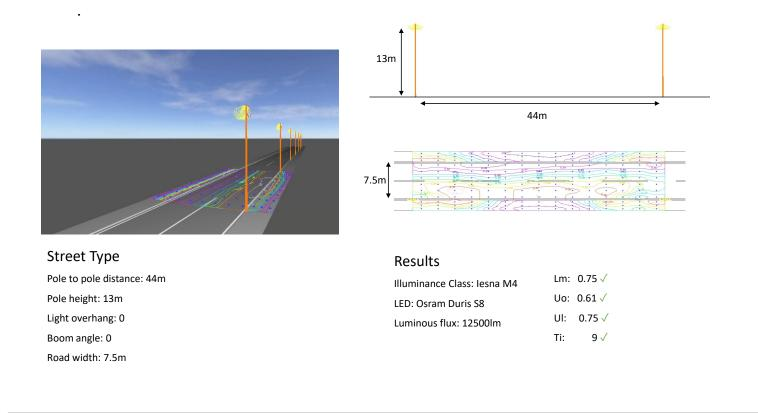
After testing, a final visual inspection was performed. The result was positive. (view photo)


Photo: the part in the climatic chamber after testing.

Based on the testing result, PLL2248xx test specimens proved to overcome the thermal stress test up to 120°C, without any physical deterioration of the material.

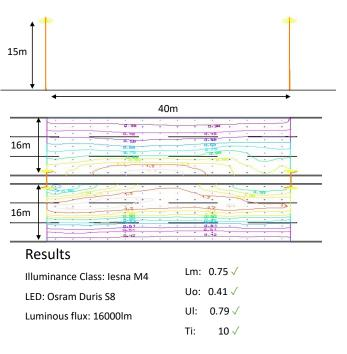


PLL2248AS - PLL2248AS180 - Street Lighting Examples with Dialux





Street Type Pole to pole distance: 40m Pole height: 15m Light overhang: 1m Boom angle: 10° Road width: 16m





TECHNICAL DEPT. Lenses Test Report

Application Examples













www.khatod.com

technical@khatod.com

Page 14 - November 2020



Packaging

Item Quantity		Total Parts	Size (L*W*H)	G.W.
Multi-pocket plastic bag 10 pieces per multi-pocket plastic bag		10 pcs	110*40 cm	0.68 Kg
Outer Box 30 multi-pocket plastic bags per Outer Box		300 pcs	50*32*39 cm	21.3 Kg



30 Multi-pocket plastic bags per Outer Box



Materials

Material	Тор
PC	-40°120°C
PLL2248xx Temperature resistance: long-term	-40°115°C
PLL2248xx Temperature resistance: short exposure	up to + 120 °C

Notes:

The optical values shown are the result of optical simulations carried out with LIGHTOOLS, ASAP and ZEMAX software systems. The optical simulations are carried out on the basis of the typical values provided in the LED manufacturers' official datasheets. The photometric analysis has been carried out on physical samples.

Use and Maintenance

- DO NOT HANDLE OR INSTALL LENSES WITHOUT WEARING GLOVES, SKIN OILS MAY DAMAGE LENS OR LIGHT TRANSMISSION;
- CLEAN LENSES WITH MILD SOAP AND WATER AND A SOFT CLOTH;
- DO NOT USE ANY COMMERCIAL CLEANING SOLVENTS ON LENSES.

Disclaimer

Please note that flow lines and weld lines on the external surfaces of the lenses are acceptable if the optical performance of the lens is within the specifications.

Should you require further information, please contact Khatod for advice. All lens testing must be subject to identical conditions as Khatod test condition. Khatod Optoelectronic, Milan, Italy, manufactures lenses for LEDs. Any other use of the lens shall void our liability and warranty. The lenses are an inert component to be used in the manufacture of various products. Our warranty and liability are limited only to the manufacture of the lens. You may not modify, copy, distribute reproduce, license or alter the lens and related materials of Khatod. Khatod does not warrant against damages or defects arising out of the use or misuse of the products; against defects or damage arising from improper installation, or against defects in the product or in its components. No warranty of any kind, expressed or implied, is made regarding the safety of the products. The entire risk as to the quality or performance of the product is with the buyer. In no event shall Khatod be liable for any direct, indirect, punitive, incidental, special, consequential damages, or any damages whatsoever arising out of or connected with the use or misuse of the product. Khatod shall not have any obligation with respect to the product or any part thereof, whether based on contract, tort, strict liability or otherwise. Buyer assumes all risks and liability from use of the product. The laws of Milan, Italy govern this product warranty and liability and you hereby consent to the exclusive jurisdiction and venue of courts in Milan, Italy in all disputes arising out of or relating to the use of this product. Production, marketing, distribution, sale of these products as well as their possible modifications and variations are only exclusive right of Khatod Optoelectronic. No company can perform any of these actions without written permission released by Khatod Optoelectronic. The information contained in this document is proprietary of Khatod Optoelectronic and may change without notice. **REPRODUCTION PROHIBITED.**